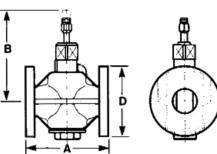
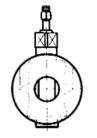
# Fig. 401M (Flanged) Cast Iron HNH-Milliken Plug Valves - Regular Pattern, Full Bore

### **FEATURES & BENEFITS**

- Sealing compound effects a completely leak tight seal
- When open presents a straight through passage in line with pipeline
- Stops flow after 90° turn
- Unless requested plug valves will be supplied with the standard compound No.90

#### **DIMENSIONAL DRAWINGS**





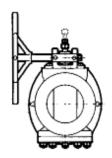


Fig. 401M - Sizes 2" to 4"

Fig. 401MG - Sizes 5" to 6"

## **DIMENSIONS & WEIGHTS**

#### **Dimensions 401M**

Nom Size	mm in	15 1 <sub>/2</sub>	20 3 <sub>/4</sub>	25 1	32 1 <sup>1</sup> /4	40 1 <sup>1</sup> /2	50 2	65 2 <sup>1</sup> /2	80 3	100 4
A (401M)	mm	-	-	-	-	-	216	241	283	305
	in						8 <sup>1</sup> /2	91/2	11 <sup>1</sup> /8	12
В	mm	102	105	108	124	127	187	206	254	270
D Flanged ANSI 250	in	-	-	$4^{7}/8$	$5^{1}/4$	61/8	61/2	71/2	81/4	10
Wrench		G	G	G	J	J	L	L	0	Р
Weight (401M)	kg	3.0	3.7	5.0	5.6	7.0	15	17	28	51

## Dimensions 401MG (with gear unit)

mm in	125 5	150 6
mm	381	403
in	15	15 <sup>7</sup> /8
mm	381	473
in	11	$12^{1}/2$
kg	92	120
	in mm in mm in	in 5 mm 381 in 15 mm 381 in 11

Every effort has been made to ensure that the information contained in this publication is accurate at the time of publishing. Hattersley Ltd assumes no responsibility or liability for typographical errors or omissions or for any misinterpretation of the information within the publication and reserves the right to change without notice.